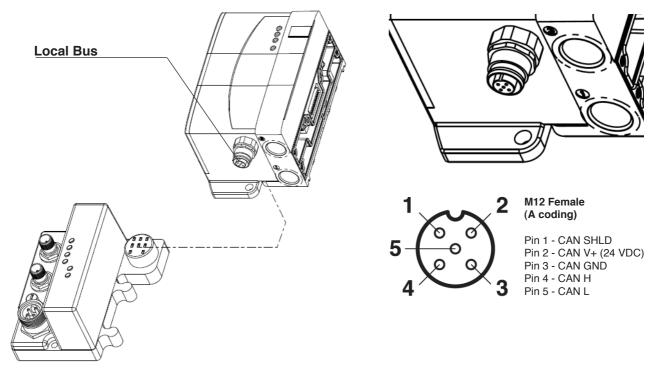


# PSMM5.AP

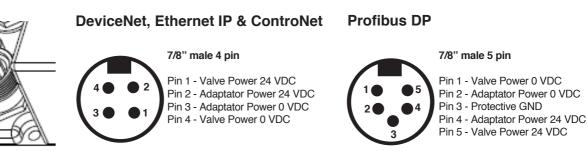
## Assembly

### Local Bus

(As seen on module)



# Electrical power supply (As seen on module)



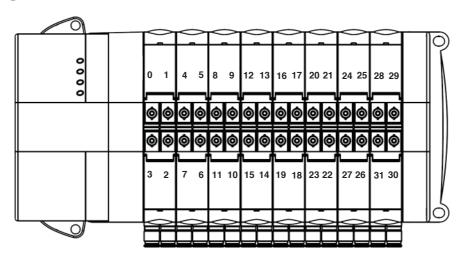
#### **Specifications**

EMC / CE mark.	According to EN 61 000-6-2 and to EN 61 000-6-4	
Number of outputs	Up to 32 solenoid valves	
Operating voltage range	21,6 to 26,4 VDC	
Output current rating nom.	50 mA per chanel (100 mA max.)	
	3,2 A per module	
Pointbus current, max.	200 mA	
Working temperature	-15 °C to +50 °C	
Dust and water protection	IP65	

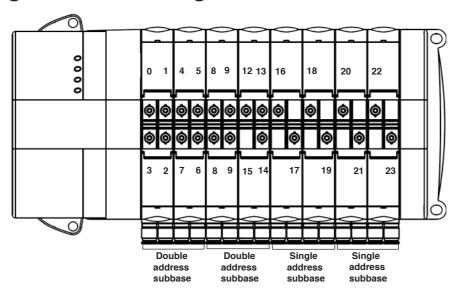


**PSMM5.AP** 

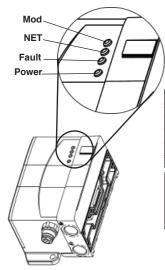
### Addressing : Double address subbases



Addressing : Double and single address subbases mixed



# **Diagnostic :**



Mod LED :	Indication
Off	Adaptor power supply missing
Green	OK
Flashing Green	Module need commissioning
Red	Critical fault *
Flashing Red	Minor fault *
Fault LED :	Indication
Off	OK
Red	Valve power missing or
	short circuit on one of the 32 O

NET LED :	Indication
Off	Adaptor power supply missing
Green	OK
Flashing Green	Initialisation
Red	No communication *
Flashing Red	Connection time out *
Power LED :	Indication
Off	Valve power supply missing
Green	ОК

\* Switch off/on product for reinit and check software configuration.