
Technical Data



On/Off Solenoid Operated Valves

Model BV10 Model BV11



General

The Model BV10, normally closed, and BV11, normally open, solenoid operated Brodie Control Valves are designed for remote on-off flow control. They are externally piped with a needle valve (speed of response control) and strainer as standard equipment.

Design Features

- Modular construction All internal parts including seat ring can be removed with the cylinder assembly without disturbing line connections.
- No diaphragms or stuffing boxes
- 45° body design assures high capacity
- Uniform speed of response
- Linear control characteristics
- Inherently checks reverse flow

Principle of Operation

The valves are pilot operated and operate on a balanced piston principle, spring biased to a closed position. Pressure differential overcomes the force of the spring, causing the main valve to open and establish flow. The pilot varies the pressure on the spring side of the piston for position.

"AP" (Aggressive Products) Option

The "AP" option valve cylinder incorporates a combination of seals and O-ring materials to provide optimum performance in aggressive product applications. Specify "AP" Option at time of order when valve is to be used on products which may affect standard seals.

Valve Capacity Data

Value Size	2"	3"	4"	6"
*Cv-gpm	90	190	315	700

^{*}Cv based on wide open valve utilizing water at 60F (15.6C).

Materials of Construction

Main Valve Body: Steel-ASTM-A216-GR-WCB Main Valve Cylinder: 17-4 Stainless Steel Main Valve Piston: Stainless Steel

Seat Ring: Stainless Steel **O-Rings:** Viton Standard (Other elastomers available)

Other Internal Parts: Stainless Steel

Pilot Valve Strainer/Needle Valve Strainer:

Standard: Steel

Tubings and Fittings: Standard: Steel

Optional Equipment

- Valve Position Indicator
- Position Indicator Switches
- Independent Opening Speed Control
- Stainless Steel Tubing
- · Thermal Relief
- Pilot Line Isolation Block Valves
- Manual Override (Opens Valve)

Recommended Spare Parts

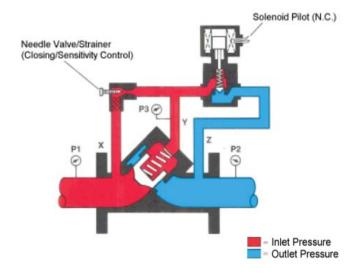
O-Rings



Typical Installation

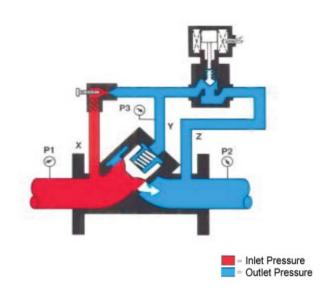
Closed Position

The solenoid pilot is closed (N.C. illustrated). Y=port (P3) to Z=port (P2) is closed. X-port (P1) and Y-port (P3) pressures are balanced. The main valve spring, being the differential force, closes the piston and keeps it seated. The needle valve controls the speed of closure.



Open Position

The solenoid pilot is open. Y-port (P3) is open to Z-port (P2). The pressure on the bottom of the piston (P1) is greater than the pressure at (P3) plus the spring force. (P1 minus P2) is equal to or greater than the spring force



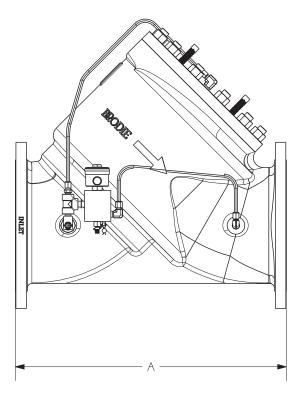


Flange Connections

Value Size	Connections	Max Working Pressures @100F	DIN Connections	Max working pressure
2"-6"	150 lb. ANSI	285 psi	DN 80 - DN 150 PN 25	25 Bar
2"-6"	300 lb. ANSI	740 psi	DN 80 - DN 150 PN 64	51 Bar

Temperature Range: -20°F to 150°F (-29°C to 66°C) Optional 450°F (232°C)

Dimensions (For Certified Dimensional Prints -Consult Factory)



Value Size	mm	Dimensions	
value Size	inches	150 lb.	300 lb.
2"	mm	260	NI /A
	inches	10 1/4	N/A
3"	mm	279	222
	inches	11	333
4"	mm	330	368
	inches	13	14 1/2
6"	mm	432	454
	inches	17	17 7/8

Pilot Spring Ranges

150-300 lb. Valves		
PSI	kPa	
0-20	0-138	
*0-40	0-276	
30-80	207-552	
70-180	483-1241	
150-350	1034-2413	
350-650	2413-4482	

Shipping Weight And Volume (Approximate)

Value Size	Shipping Weight and volume	
	69 lbs. @ 3 Cu. Feet	
2"	31.3 kgs. @ 0.085 Cu. Meters	
	105 lbs. @2.36 Cu. Feet	
3"	47.63 kgs. @ 0.067 Cu. Meters	
	140 lbs. @ 2.51 Cu. Feet	
4"	63.5 kgs. @ 0.071 Cu. Meters	
	250 lbs. @ 4.84 Cu. Feet	
6"	113.4 kgs. @ 0.137 Cu. Meters	

Ordering Information

In order to accurately process an order, such information as product to be metered, product viscosity, product temperature range, ambient temperature range, rate of flow, operating pressure, units of registration, accessories required, and optional features needed must be specified by the customer.



NOTE:

Do not operate this instrument in excess of the specifications listed. Failure to heed this warning could result in serious injury and/or damage to the equipment.

Brodie International

P.O. Box 450 (30459-0450) 19267 Highway 301 North Statesboro, GA 30461 USA

Phone: +1 (912) 489-0200 Fax: +1 (912) 489-0294